

UNIVERSITALY GUIDE

DEGREE SEEKINGS APPLYING FOR A STUDY VISA

UNIVERSITÀ EUROPEA DI ROMA
INTERNATIONAL RELATIONS OFFICE

Before applying for a study visa, you need to complete the <u>application process for international students</u>.

Once you have completed the application process for international students and received the official Letter of Acceptance from the Admission Office, you can now proceed to apply for your study visa to your local diplomatic/consular mission through the Universitaly portal:

1. Go to <u>Universitaly portal</u>> change the language to English by clicking on the upper right icon> "International students"> "**Pre-enroll now**"

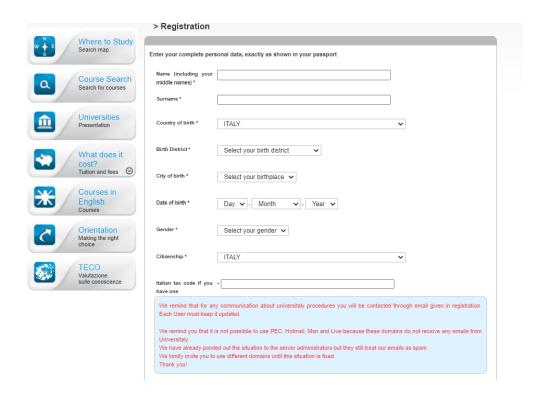




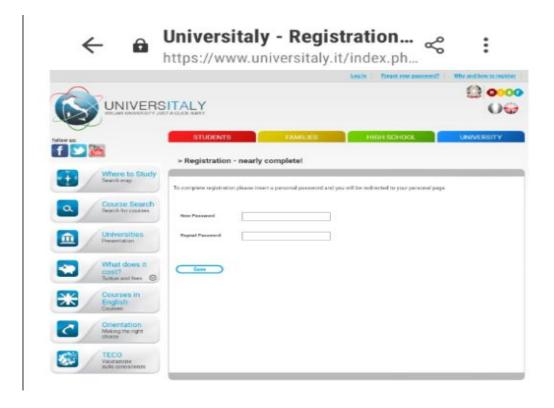
2. **Registration**: Click on "Why and how to register"> "Join now">Insert your personal data.

The platform will ask your Italian fiscal code, if you do not have one yet click on "save" and the system will generate one on a pop up, click on the code to add it to your application > confirm your e-mail.

You will receive an e-mail from universitaly@cineca.it . Confirm your e-mail address to complete your registration following the instructions.

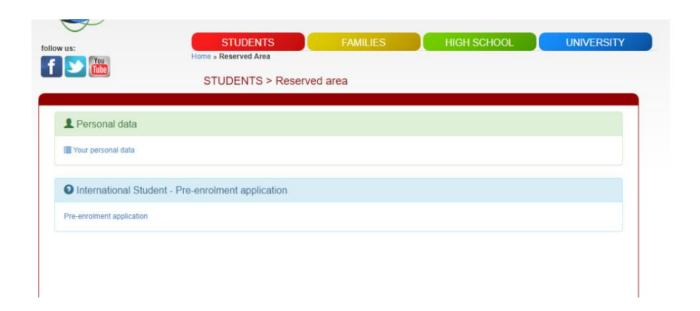


3. Insert your password.





4. Log in with your new credentials > Pre-enrollment application



5. **STEP A**: Fill in your personal data and click on "Go to step B"







- 6. **STEP B**: Fill in the information regarding the visa:
 - Institution name: "Università degli Studi Europea di Roma"
 - Specify the reason for the visa application: "I want to enrol in a study course"
 - Course type:
 - "Laurea" for Bachelor's Degree in:
 Economics and Business Management
 Psychological Sciences and Techniques
 Tourism and Local Development
 - "Laurea Magistrale a ciclo unico" for Integrated Master's Degree in: Law
 Primary teacher Education
 - It is NOT necessary to complete the field 'ID ACCOUNT AT THE CHOSEN UNIVERSITY/AFAM/INSTITUTE'

PRE-ENROLMENT APPLICATION

l'exaport number	Expery date	
895805	13/06/2030	
Upload a passport size picture of your face	Upload your valid passport	
Scegli file Nessun file selezionato	Scept file Nessun file selectorato	
Country		
NDIA -		
Where will you apply for a vise?		
Where will you apply for a visa?		



- 7. **STEP C:** Upload one by one the documents you previously send to Francesca.chiriani@unier.it for your application to UER (please check this <u>link</u>)
 - a) <u>UER Bachelor's Degree Application Form</u>
 - b) Photocopy of valid Passport or ID Card
 - c) Photocopy of secondary school leaving qualification giving access to the Bachelor's Degree.
 - d) Statement of verification of your secondary school leaving qualification giving access to the Bachelor's Degree by CIMEA

Qualifications Upload the qualifications that allow access to the chosen course, according to the information provided by the institution of higher education, with any translations and supporting documents and language certificates. Upload qualification Qualifications and language certificates Qualification name Qualification name Qualification name UPLOAD QUALIFICATION SUMMARY

After confirming your visa application in the Universitaly portal, UER International Relations Office will check it. If all information is correct, UER will upload your Letter of Acceptance to the portal. This document does not confer any right to obtain a visa. The decision on the issue of a visa for study purposes is the exclusive jurisdiction of the diplomatic/consular mission.

You will the receive an e-mail from the Universitaly portal, informing you that UER has approved your visa application. You must complete the subsequent pre-enrolment phases directly at the relevant **diplomatic/consular mission**. For further information in this regard, please contact your local diplomatic mission. Bring the Letter of Acceptance to your appointment with the diplomatic/consular mission together with the rest of documentation required by the diplomatic/consular mission.



Contacts

• Università Europea di Roma

International Relations Office

Dott.ssa Francesca Chiriani: francesca.chiriani@unier.it

Universitaly technical support

shorturl.at/orU79

• Local diplomatic/consular mission

To be found on the website of the local diplomatic/consular mission

